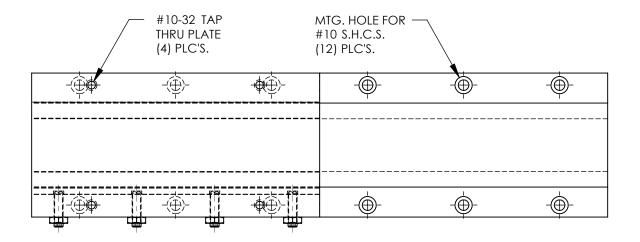
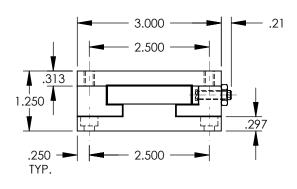
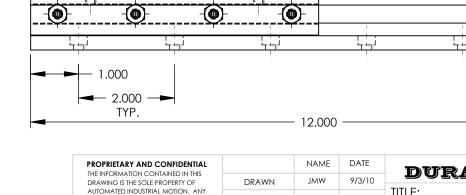
DET.	QTY.	DESCRIPTION
ASM	1	SW03-BL12 SLIDE BASE
ASM	1	SW03-SL06 SLIDE SADDLE

REV. REVISION DESCRIPTION DATE APPROVED



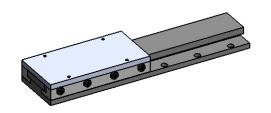




6.000

3.500

1.250



REPRODUCTION IN PART OR AS A WHOLE	CHECKED		
WITHOUT THE WRITTEN PERMISSION OF AUTOMATED INDUSTRIAL MOTION IS	ENG APPR.	Wierengo	10/1/10
PROHIBITED.  MATERIAI	UNLESS OTHERWISE SPECIFIED:		
ASSEMBLY	DIMENSIONS ARE IN INCHES TOLERANCES: ANGULAR: MACH±1/2 DEGREE TWO PLACE DECIMAL + 0.10		
HARDEN			
FINISH	THREE PLACE	DECIMAL	±.005

## **DURA-BOND SLIDE** TITLE:

**GEN II SLIDE** SIZE DWG. NO.

REV SW03-SL06-BL12

SCALE: NONE WEIGHT: 7.8 lbs. FOUR PLACE DECIMAL ±.0005

SHEET 1 OF 1