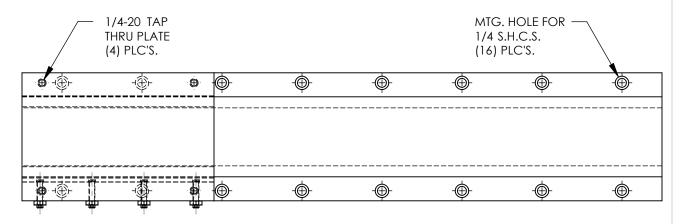
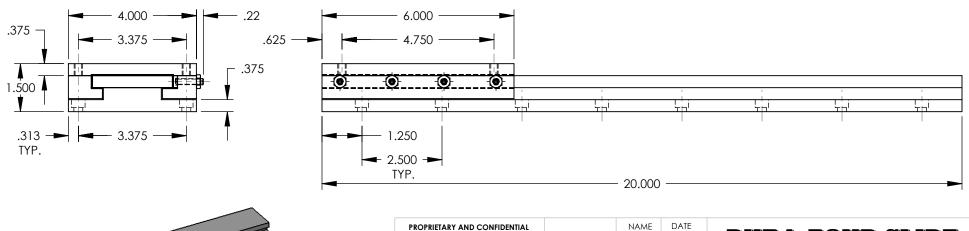
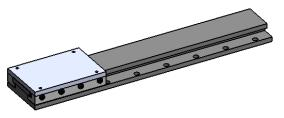
| DET. | QTY. | DESCRIPTION              |  |
|------|------|--------------------------|--|
| ASM  | 1    | SW04-BL20 SLIDE BASE     |  |
| ASM  | 1    | 1 SW04-SL06 SLIDE SADDLE |  |
|      |      |                          |  |









MODEL NAME: Gen2 SLIDE

| THE INFORMATION CONTAINED IN THIS  |  |  |  |  |
|------------------------------------|--|--|--|--|
| DRAWING IS THE SOLE PROPERTY OF    |  |  |  |  |
| AUTOMATED INDUSTRIAL MOTION. ANY   |  |  |  |  |
| REPRODUCTION IN PART OR AS A WHOLE |  |  |  |  |
| WITHOUT THE WRITTEN PERMISSION OF  |  |  |  |  |
| AUTOMATED INDUSTRIAL MOTION IS     |  |  |  |  |
| PROHIBITED.                        |  |  |  |  |
| MATERIAL                           |  |  |  |  |
| 1005110111                         |  |  |  |  |

**ASSEMBLY** 

HARDEN FINISH

|                               | NAME     | DATE    |  |  |
|-------------------------------|----------|---------|--|--|
| DRAWN                         | JMW      | 9/3/10  |  |  |
| CHECKED                       |          |         |  |  |
| ENG APPR.                     | Wierengo | 10/1/10 |  |  |
| LIVILEGE UTPEDMISE SDECIEIED. |          |         |  |  |

UNLESS OTHERWISE SPECIFIED:

DIMENSIONS ARE IN INCHES TOLERANCES: ANGULAR: MACH ± 1/2 DEGREE TWO PLACE DECIMAL ±.010 THREE PLACE DECIMAL ±.005 FOUR PLACE DECIMAL ±.0005

## **DURA-BOND SLIDE**

TITLE: **GEN II SLIDE** 

SIZE DWG. NO. REV SW04-SL06-BL20

SCALE: NONE WEIGHT: 19.8 lbs.

SHEET 1 OF 1