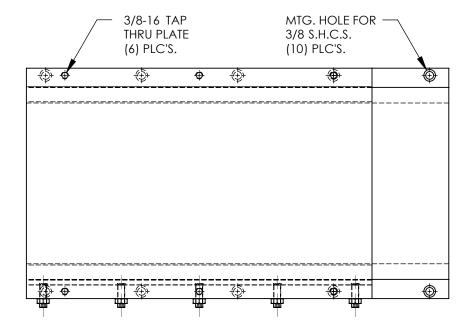
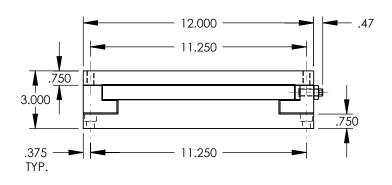
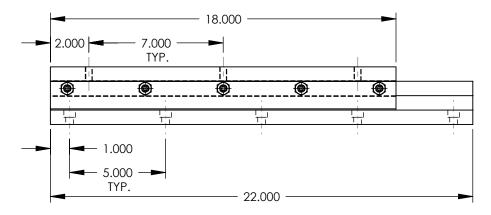
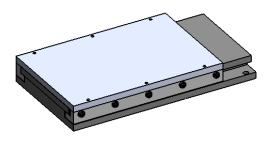
DET.	QTY.	DESCRIPTION
ASM	1	SW12-BL22 SLIDE BASE
MZA	1	SW12-SL18 SLIDE SADDLE











AUTOMATED INDUSTRIAL MOTION IS PROHIBITED.
MATERIAL
ASSEMBLY
HARDEN
FINISH

PROPRIETARY AND CONFIDENTIAL THE INFORMATION CONTAINED IN THIS DRAWING IS THE SOLE PROPERTY OF

AUTOMATED INDUSTRIAL MOTION. ANY REPRODUCTION IN PART OR AS A WHOLE WITHOUT THE WRITTEN PERMISSION OF

	NAME	DATE	D)
DRAWN	JMW	9/3/10	
CHECKED			TITLE:
ENG APPR.	Wierengo	10/1/10	
UNLESS OTHE			

DIMENSIONS ARE IN INCHES TOLERANCES: ANGULAR: MACH±1/2 DEGREE TWO PLACE DECIMAL ±.010 THREE PLACE DECIMAL ±.005 FOUR PLACE DECIMAL ±.0005

Dura-Bond Slii	E
----------------	---

GEN II SLIDE

SIZE DWG. NO. REV SW12-SL18-BL22

SCALE: NONE WEIGHT: 162.6 lbs.

SHEET 1 OF 1

MODEL NAME: Gen2 SLIDE